

FEATURES:

- Two Versions Available: 12
 Hour or 24 Hour
- Automatically Start or Stop Engines or Electric Motors
- Hour Switch for Setting Run Time and Shutdown of Equipment
- Spring Wound, No Electric Power Required
- Precision Movement Can Be
 Set to Zero at Any Time
- Built-in Stop Prevents Overwinding
- NEMA 4 Weather-Proof Enclosure (NON LC)



Time Switches

12T: 12 Hour / 24T: 24 Hour



ACCURATE, LONG-TERM SERVICE

Set Run Time and Shutdown of Equipment with Precision

MurCal Time Switches can automatically start or stop engines or electrical motors after a predetermined time. These time switches can be wired for an open or closed circuit when time expires. They require no electrical current to operate and have an SPDT contact arrangement. Each switch features a precision movement that gives years of reliable service. A built-in stop prevents overwinding.

The 12T and 24T time switches are enclosed in a NEMA 4 weatherproof enclosure. A hinged, gasketed cover and 1/2 NPT conduit connection allow for dust-tight installation. The enclosure includes a clasp and eye for padlock to prevent unauthorized operation. Instructions for popular engine applications are secured inside the lid.

MurCal Time Switches are designed for use in the oil field, irrigation systems or anywhere equipment must operate or be controlled for a predetermined time. Mounted on a post or in a panel away from vibration and shock, these time switches will provide accurate, long term service.

- 12T Range: 0-12 hours in 15 minute intervals.
- 24T Range: 0-24 hours in 30 minute intervals.

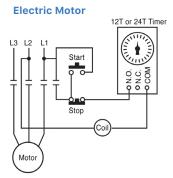
Time Switches

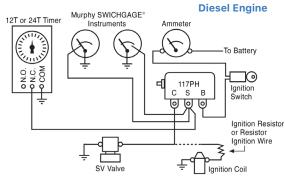
12T: 12 HOUR / 24T: 24 HOUR

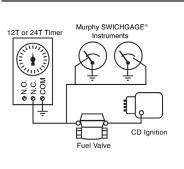


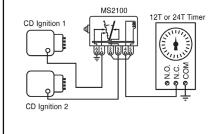
TYPICAL WIRING DIAGRAMS

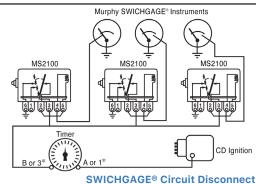












Fuel Valve and CD Ignition

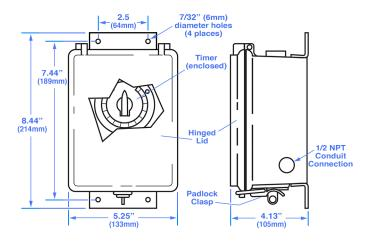
Dual CD Ignition

PRODUCT SPECIFICATIONS

SPECIFICATIONS AND DESIGNS ARE SUBJECT TO CHANGE WITHOUT NOTICE.

TIMER RANGE	
12T	0-12 hours in 15 minute intervals
24T	0-24 hours in 30 minute intervals
OPERATING TEMP.	
RANGE	32°F to 185°F (0°C to 85°C)
CONTACT	
12T / 24T	SPDT, rated 5A @ 480 VAC; 10A @ 250 VAC; 15A @ 48VDC
SHIPPING	
WEIGHT	12T/24T: 4.5 lb. (2.04 kg)
DIMENSIONS	12T/24T: 10" x 6" x 6" (254mm x 152mm x 152mm)

DIMENSIONS





MARNING: This product can expose you to chemicals including lead, which is known to the State of California to cause cancer. For more information, go to www.P65Warnings.ca.gov.

PRODUCT ORDER NUMBERS

20700031 12T: 12 Hour Time Switch 20700037 24T: 24 Hour Time Switch

